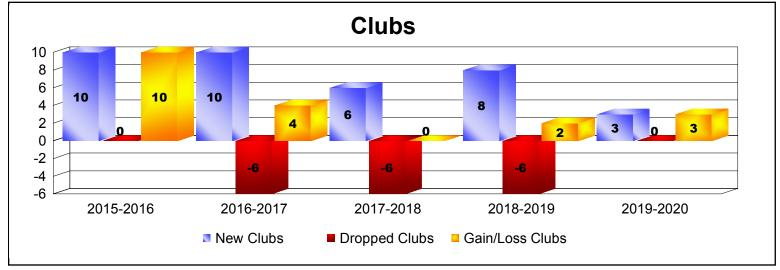
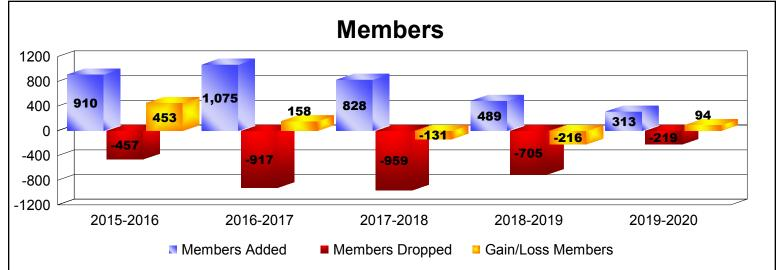
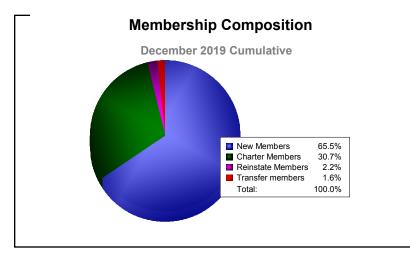
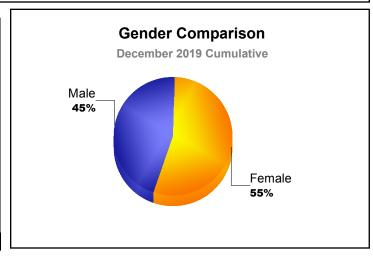
District H 1 As of December 2019 Cumulative

Year	New Clubs	Dropped Clubs	Gain/ Loss Clubs	New Members	Charter Members	Reinstate Members	Transfer Members	Total Member Added	Total Members Dropped	Gain/ Loss Members
2015-2016	10	0	10	525	295	88	2	910	-457	453
2016-2017	10	-6	4	696	279	90	10	1075	-917	158
2017-2018	6	-6	0	547	198	62	21	828	-959	-131
2018-2019	8	-6	2	217	226	39	7	489	-705	-216
2019-2020	3	0	3	205	96	7	5	313	-219	94
Average	7	-4	4	438	219	57	9	723	-651	72









MBR0065 Page 1 of 1 1/6/2020 4:32:02AM